

Biological Microscope



Bringing Reliability to the Classroom



User-Friendly Design and Outstanding Optical Performance



- •Ergonomic grips add safety when retrieving the microscope from high places.
- •Colored grips indicate the appropriate places to hold the microscope.
- •Smooth, rounded design eliminates sharp edges.
- •The CX23 microscope is one of the lightest in its class, with a total weight of approx. 5.9 kg (13.01 lbs).





Angled arm enables comfortable carrying





Fixed eyepieces





Convenient and easily accessible power cable storage



Interpupillary adjustment



Locking pin for easy binocular rotation



Evepoint height adjustment

- •The arm is angled to keep users' wrists in a comfortable, neutral position.
- •The eyepiece can be fixed in place to help prevent damage or loss during transport.
- •A rackless stage and stage cover enable safety and stability during long periods of use.



- •A locking pin keeps the observation tube in place.
- •Interpupillary adjustments, ranging from 48 to 75 mm (1.9 to 3 in.), enables individual users to set it to their needs.
- •Evepoint adjustments accommodate the user's height and provide greater comfort.
- •Left and right diopter adjustments enable optimal focus for each eye.







Designed for the Classroom



Observe

Store

of view.

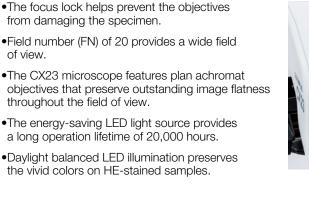
- •An inward-facing rotating nosepiece facilitates a larger working area above the stage, enabling easier operation and specimen exchange or making it easier to apply oil to immersion objectives.
- •Objectives with long working distances provide clearance for thick samples and slides.
- •Bring specimens into focus quickly by using the coaxial knobs for fine or coarse adjustments. The microscope is built for durability and precise control, whether accessed from the left or right side.
- •A torque release function helps prevent damage if excess force is applied to the coarse focusing knob or stage knob.





Inward-facing revolving nosepiece

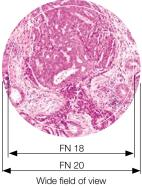
Coaxial knobs



•A storage compartment on the back of the CX23 microscope makes it easy to stow the power cable after use.

- •Protect your investment with an optional custom designed wooden case.
- •When the CX23 microscope needs to be left unattended, a built-in security slot enables the attachment of an anti-theft cable.





Focus lock



Cable storage compartment



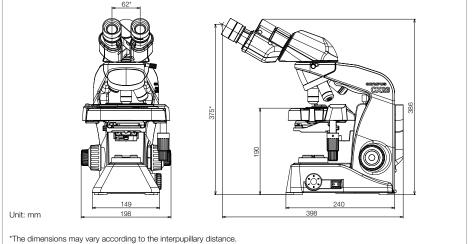
Built-in security slot

CX23 Specifications

Model		CX23LEDRF (S1/S2)	CX23RTFS2
Body		Aluminum die-cast metal frame, protective plastic covering	
Optical System		Infinity optical system	
Illumination System		Built-in transmited illumination system LED power consumption: 0.5 W (nominal value)	
Focusing		Ocarse movement stroke: 15 mm (0.6 in.) Ocarse adjustment limit stopper Ocarse adjustment knob Ocarse adjustment knob Ocarse adjustment knob Ocarse adjustment stroke: 15 mm (0.6 in.) Ocarse adjustment limit stopper Ocarse adjustment stroke: 15 mm (0.6 in.)	
Revolving Nosepiece		Fixed quadruple nosepiece with inward tilt	
Stage		Wire movement mechanical fixed stage •Size (W × D): 174 mm × 89 mm (6.9 in. × 3.5 in.) •Traveling range (X × Y): 76 mm × 30 mm (3 in. × 1.2 in.) •Specimen holder •Specimen position scale	
Observation Tube	Туре	Binocular	Trinocular
	Eyepiece	10X Field Number (FN): 20 15X Eyepiece (FN): 12 (optional)	
	Tube inclination	30°	
	Light path selector	None	Eyepiece/Camera port = 100/0 or 0/100
	Interpupillary distance adjusting range	48 – 75 mm (1.9 in.–3 in.)	
	Eyepoint adjustment	370.0 – 432.9 mm (14.6 in.–17 in.)	
Condenser		Abbe condenser NA 1.25 with oil immersion Built-in aperture iris diaphragm	
Objectives		Plan Achromat 4X NA 0.1 W.D. 27.8 mm 10X NA 0.25 W.D. 8.0 mm 20X NA 0.4 W.D. 2.5 mm (optional) 40X NA 0.65 W.D. 0.6 mm 100XOil NA 1.25 W.D. 0.13 mm (CX23LEDRFS1 built-in, CX23LEDRFS2/RTFS2 optional)	
Optional Accessories		Reflection mirror (CH20-MM), eyepiece micrometer Dust cover, darkfield stop (CH2-DS+CH2-FH) Field diaphragm (CX23-FS)* Dedicated wooden case (CH20-WB2)	Reflection mirror (CH20-MM), eyepiece micrometer Dust cover, darkfield filter (CH2-DS)
Dimensions (W \times D \times H)		198 mm × 398 mm × 386 mm (7.8 in. × 15.7 in. × 15.2 in.)	198 mm × 398 mm × 430 mm (7.8 in. × 15.7 in. × 17 in.
Weight		Approximately 5.9 kg (13 lb)	Approximately 6.5 kg (14.3 lb)
Rated Voltage/Electric Current		AC 100 – 240 V 50/60 Hz 0.4 A	
Power Consumption		Less than 2 W	
Weight Rated Voltage/Electric Current		Approximately 5.9 kg (13 lb) AC 100 – 240 V 50/60 Hz 0.4 A	

*CX23-FS is included in CX23RTFS2 standard set

DIMENSIONS





Dedicated wooden case (optional)

Specimens courtesy of : JAPANESE FOUNDATION FOR CANCER RESEARCH Cancer Institute, Cancer Institute Hospital Department of Pathology Futoshi Akiyama, M.D., Ph.D. Yuichi Ishikawa, M.D., Ph.D.

OLYMPUS CORPORATION is ISO14001 certified.
OLYMPUS CORPORATION is ISO9001 certified.

OLYMPUS CORPORATION is IS013485 certified.

All company and product names are registered trademarks and/or trademarks of their respective owners.
Specifications and appearances are subject to change without any notice or obligation on the part of the manufacturer.

OLYMPUS

www.olympus-lifescience.com